Rail Trail Public Survey #2 - Framework Draft

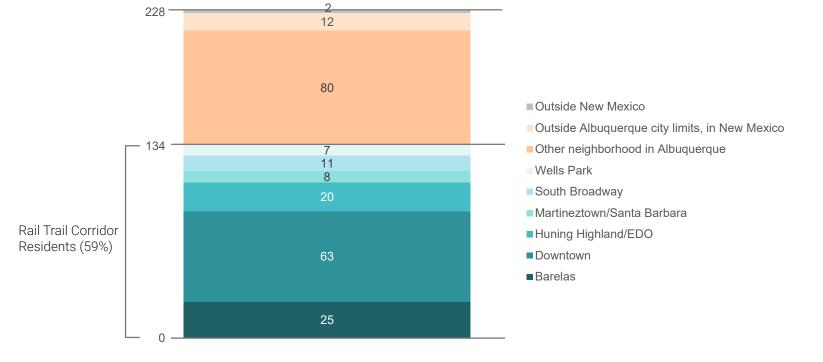
In December 2021, the City of Albuquerque released the Rail Trail Draft Framework Plan for public comment. Following up on input received in the Summer of 2021 and seeking feedback on the draft plan, the Metropolitan Redevelopment Agency published a second survey. The survey link was mailed to over 4000 residents and businesses directly surrounding the Rail Trail. The survey was emailed to neighborhood associations, people who had previously responded to the survey or attended an open house. It was also published broadly on social media, sent to neighborhood associations, and included in other City email list serves (like the Office of Neighborhood Coordination, the Mayor's newsletter, and others).

Respondents were asked to rate their support of the Rail Trail, along with providing preferences on amenities, programming, and safety. They were also asked rate whether they felt their previous feedback had been incorporated into the draft plan.

albuquerque RAIL TRAIL

Responses by Neighborhood

The survey recieved a total of 228 responses. The majority (59%) of respondents reported living in neighborhoods in and surrounding the Rail Trail Corridor, with 39% of respondents report working or going to school in the corridor (not exclusive from living in the area). Of all respondents,100 had previously provided feedback on the plan, either through surveys or the open house.

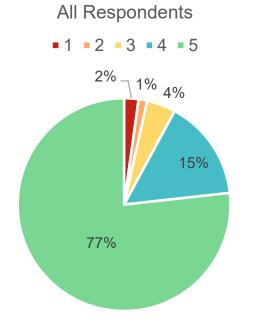




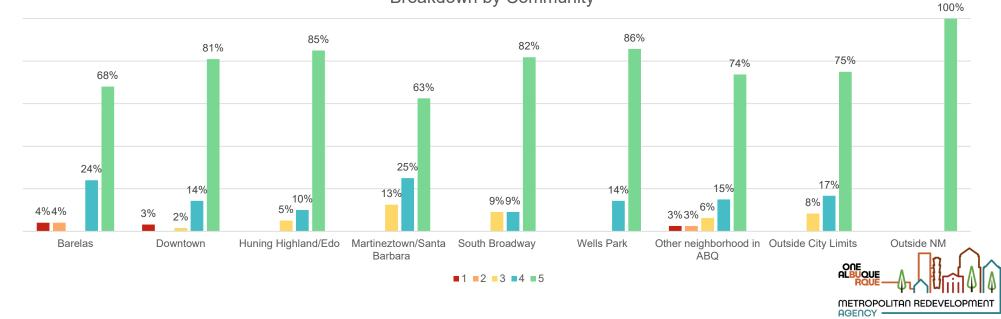
albuquerque RAIL TRAIL

After reading the Rail Trail Framework Plan draft, how much do you support the Rail Trail?

Options ranged from 1 (do not support at all) to 5 (very much support). 92% of all respondents rated their support at a 4 or 5.

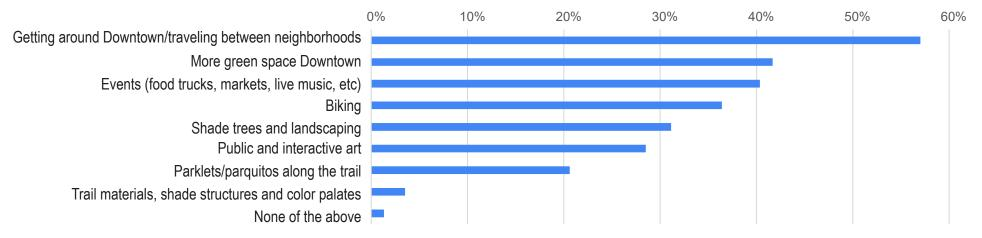


Breakdown by Community



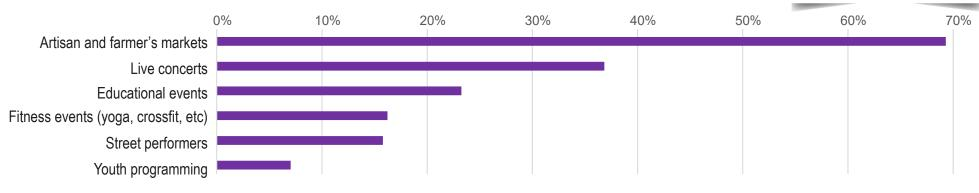


What excites you most about the trail? (Pick 3.)





What kind of program or event would encourage you to visit the trail? (Pick 2.)







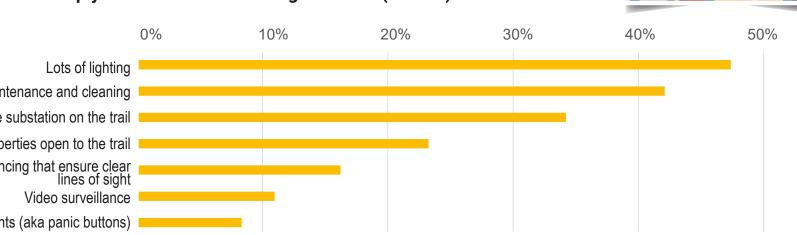


albuquerque RAIL TRAIL










What features would help you feel safe when using the trail? (Pick 2.)

- Frequent maintenance and cleaning Police bicycle substation on the trail Nearby buildings and properties open to the trail Landscaping and fencing that ensure clear lines of sight
 - Help points (aka panic buttons)





albuquerque RAIL TRAIL

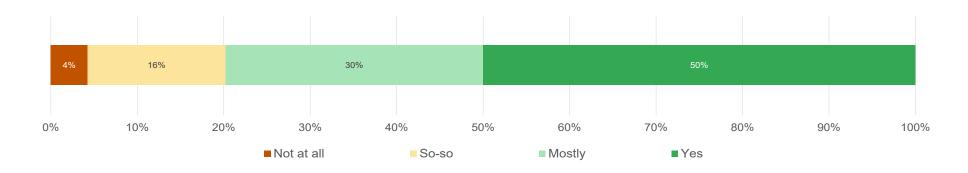




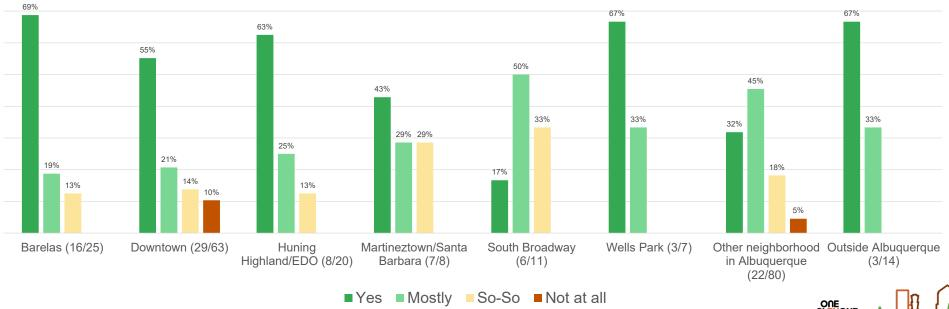


If you provided feedback in the past (open house or survey), do you feel that your input has

been incorporated? 128 responded "N/A, I did not provide feedback in the past" and are not included in the below graphs. 100 respondents reported providing feedback in the past.



Breakdown by neighborhood. This graph breaks down responses by neighborhood. "Neighborhood (#/#)" shows the number of people in that neighborhood who reported providing feedback in the past/# of total responses from that neighborhood to this survey.



METROPOLITAN REDEVELOPMENT AGENCY



THANK YOU FOR YOUR PARTICIPATION!



















Getting around Events (food trucks, Trail materials, shade More green space Shade trees and Parklets/ None of the What excites you most about the Public art and downtown/ between markets, live music, Biking structures, & color Rail Trail? (Pick 3) Downtown landscaping interactive art Parquitos above palates neighborhoods Barelas - 25 responses (11%) 48% 40% 52% 28% 24% 32% 20% 8% 4% Downtown - 63 responses (28%) 63% 43% 44% 25% 32% 32% 10% 3% 0% Huning Highland/Edo -60% 55% 25% 45% 35% 20% 25% 0% 0% 20 responses (9%) Martineztown/Santa Barbara – 75% 50% 50% 50% 38% 25% 0% 0% 0% 8 responses (4%) South Broadway - 11 responses 73% 27% 36% 36% 36% 18% 27% 9% 0% (5%) Wells Park - 7 responses (3%) 45% 36% 18% 18% 27% 9% 9% 9% 0% Other neighborhood in ABQ -50% 35% 41% 34% 43% 30% 30% 1% 3% 80 responses (35%) Outside Albuquerque city limits, in 50% 42% 33% 17% 33% 33% 17% 8% 0% New Mexico - 12 responses (5%) Outside New Mexico -50% 50% 0% 0% 0% 100% 0% 100% 0% 2 responses (<1%)

What kind of program or event would encourage you to visit the trail? (Pick 2)	Artisan and farmers markets	Live concerts	Street performers	Educational Events	Fitness Events	Youth programming
Barelas – 25 responses (11%)	52%	44%	4%	28%	32%	4%
Downtown – 63 responses (28%)	70%	43%	21%	24%	13%	5%
Huning Highland/Edo – 20 responses (9%)	70%	55%	15%	25%	10%	5%
Martineztown/Santa Barbara – 8 responses (4%)	50%	38%	38%	13%	25%	0%
South Broadway – 11 responses (5%)	64%	27%	9%	18%	18%	18%
Wells Park – 7 responses (3%)	57%	71%	43%	14%	0%	0%
Other neighborhood in ABQ – 80 responses (35%)	76%	26%	13%	26%	16%	8%
Outside Albuquerque city limits, in New Mexico – 12 responses (5%)	92%	17%	17%	8%	17%	25%
Outside New Mexico – 2 responses (<1%)	0%	50%	0%	0%	0%	0%

What features would help you feel safe when using the trail? (Pick 2)	Lots of lighting	Frequent maintenance and cleaning	Landscaping and fencing that ensure clear lines of sight	Police bicycle substation on the trail	Nearby buildings and properties open to the trail	Help Points (aka panic buttons)	Video surveillance
Barelas – 25 responses (11%)	64%	32%	16%	24%	24%	12%	12%
Downtown – 63 responses (28%)	54%	41%	16%	33%	24%	8%	6%
Huning Highland/Edo – 20 responses (9%)	50%	60%	0%	30%	35%	10%	5%
Martineztown/Santa Barbara – 8 responses (4%)	50%	38%	13%	25%	25%	0%	50%
South Broadway – 11 responses (5%)	55%	9%	18%	18%	27%	9%	0%
Wells Park – 7 responses (3%)	29%	57%	29%	43%	29%	14%	0%
Other neighborhood in ABQ – 80 responses (35%)	39%	44%	20%	40%	19%	9%	11%
Outside Albuquerque city limits, in New Mexico – 12 responses (5%)	33%	50%	17%	42%	17%	0%	33%
Outside New Mexico – 2 responses (<1%)	50%	50%	0%	50%	50%	0%	0%





Race & Ethnicity (Multiple Selection Permitted)		
White Alone	63%	
Hispanic/Latino Alone or Hispanic/Latino + Another Selection	24%	
Native American Alone or Native American + Another Selection	4%	
Asian/Asian Pacific Islander Alone or Asian/Asian Pacific Islander + Another	2%	
Black/African American or Black/African American + Another Selection	1%	
Other (write-in)	2%	
Prefer not to say	7%	

Detailed Summary of Respon	١S
----------------------------	----

Age		
18 - 24	1%	
25 - 39	35%	
40 - 59	34%	
60 +	27%	
Prefer not to say	2%	
Under 18	1%	

Gender Identity		
Man	48%	
Woman	46%	
Nonbinary/other	4%	
Prefer not to say	2%	

Where do you live?			
Barelas	11%		
Downtown	28%		
Huning Highland/EDO	9%		
Martineztown/Santa Barbara	4%		
South Broadway	5%		
Wells Park	3%		
Other neighborhood in Albuquerque	35%		
Outside Albuquerque city limits, in New Mexico	5%		
Outside New Mexico	1%		

Do you work or go to school	near the trail?
<u>Do not</u> work or go to school near the trail	61%
Yes - work near the trail	36%
Yes - go to school near the trail	2%
Yes - work near the trail AND Yes - go to school near the trail	1%

